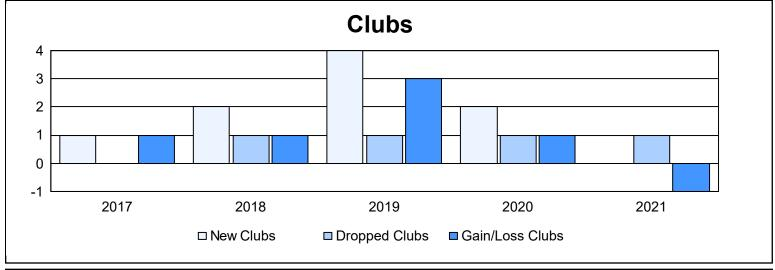
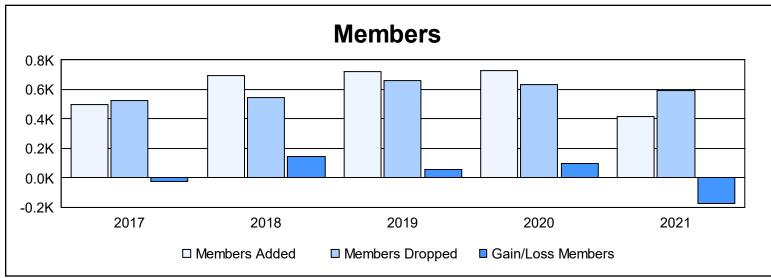
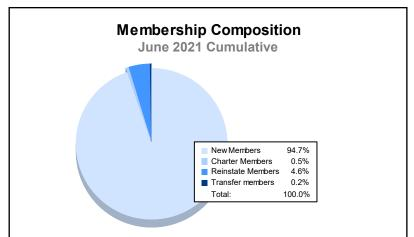
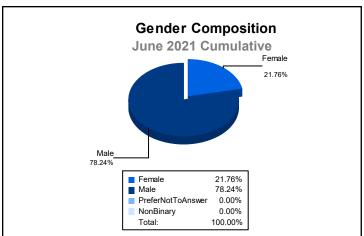
District 355 B1 As of June 2021 Cumulative

Year	New Clubs	Dropped Clubs	Gain/ Loss Clubs	New Members	Charter Members	Reinstate Members	Transfer Members	Total Member Added	Total Members Dropped	Gain/ Loss Members
2016-2017	1	0	1	453	30	13	3	499	524	-25
2017-2018	2	1	1	599	58	32	5	694	548	146
2018-2019	4	1	3	546	141	29	4	720	661	59
2019-2020	2	1	1	633	68	20	10	731	632	99
2020-2021	0	1	-1	394	2	19	1	416	593	-177
Average	2	1	1	525	60	23	5	612	592	20









MBR0065 Page 2 of 2 5/10/2022 2:54:32AM